# **Organoleptic and Morphological Analysis of Citrus Peel Powder**

Samridhi Singh<sup>1</sup> & Sunita Mishra<sup>2</sup>

<sup>1</sup> MSc. Student <sup>2</sup> Professor Corresponding Author: <sup>2</sup>Professor of Department of Food &Nutrition Babasaheb Bhimrao Ambedkar University

**Citation**: Singh S. and Mishra S. (2022) Organoleptic and Morphological Analysis of Citrus Peel Powder, *European Journal of Food Science and Technology*, Vol.10, No.3, pp.24-38

**ABSTRACT:** Processing of citrus fruits results in production of a large amount of by product and a major part of this by product is its peels. These peels have the potential of acting as a good nutraceutical resource owing to its high dietary fibre content and phenolic content. However, these peels are underutilised despite their claimed health benefits. This study evaluates the morphological structure, functional properties and sensory attributes of sweet lime peel and orange peel powder with a aim of providing an economical ingredient for the development of functional foods. Peels of sweet lime and orange were transformed into powder through solar drying followed by grinding. In the present study, we have compared the morphology and organoleptic constituents of orange peel powder (OPP) and sweet lime peel powder (SLPP). The morphology of the two samples was studied by SEM and element composition was studied and analysed by EDX. Organoleptic and sensory attributes were analyzed by a 9 pointer hedonic scale rating. Peel powders were also compared for two functional properties i.e. their Solubility Index and Swelling Power. Orange peel powder (OPP) had a better sensory rating than Sweet lime peel powder (SLPP). The morphology of both powders was same but SLPP had a slightly rough texture than OPP.

**KEYWORDS**: Citrus, SEM, EDX, solubility index, swelling power.

## **INTRODUCTION**

Citrus fruits belong to the family *Rutaceae*, and it includes fruits like orange, sweet lime, lemon, etc. They are the largest sector of world fruit production with 100 million tons per season. India holds the fifth position in its production after Brazil, China, the US, and Mexico in the world (Younis a et al 2019). Citrus fruits are consumed as fresh fruits as well as in processed forms like juices, squashes, jams, jellies, marmalades etc. (Younis b et al 2015). It is incredibly esteemed all through the world for its outstanding wholesome and therapeutic properties.

The by-product obtained after the consumption of these fruits in any form accounts for half of the weight of the total fruit weight and it is thrown into the garbage. Peels hold the largest share of the residue of the citrus juice industry and other citrus processing industries (Nair et al 2018). This by-product can be

@ECRTD-UK: <u>https://www.eajournals.org/</u> Publication of the European Centre for Research Training and Development -UK utilized in many ways as peels of citrus fruits are a rich source of dietary fiber (cellulose, hemicelluloses), vitamin C, pectin, and phytochemicals (Nair et al 2018).

Peels of citrus fruit is considered to have more polyphenols than the fruit itself. These polyphenols are believed to have anticancer, antifungal, and antioxidant properties (Younis a et al 2019). Since citrus fruit peels are rich in dietary fiber and pectin they have many health benefits like cholesterol and blood sugar-lowering effects. In fact the amount of soluble and insoluble dietary fiber in citrus peels is much higher than in cereals (Younis a et al2019). Despite of having enormous health-promoting functions the use of citrus peels is limited and this is because of the extremely bitter taste of the peels. However, they can be subjected to the de-bittering process but the antioxidant properties are compromised in the process (Younis a et al). But there is a lot of research required on developing such de-bittering processes such that it has no or minimal effect on the antioxidant properties of the peels.

Citrus peels can be incorporated into foods to develop various functional foods/ fortified food which adds to the fiber content, the polyphenolic profile of the food product. Surface analysis of a food product plays an important role in handling, manufacturing, and processing. Therefore, the processed peel powders were analyzed by SEM for their roughness, morphology, geometric shape (Burgain et al 2017) and both powders were also evaluated for two functional properties i.e. Swelling Power and Solubility Index. Thus, this study evaluates and compares the sensory attributes, functional properties and the morphology of two types of citrus fruit peels which are orange and sweet lime peels with the aim of suggesting these peel powders as an inexpensive ingredient in the development of various functional foods.

## MATERIAL AND METHODS

## Material

Orange and Sweet Limes were purchased from the local market. Sodium Chloride was taken from the departmental laboratory.


## Methodology:

Citrus Peel powder preparation:

## Flow chart of Peel Powder preparation

Fresh Sweet lime/ Orange peels ↓ Blanching (To remove Microbial Load) ↓ De-bittering of peels ↓ Solar drying

## $\mathbf{\Lambda}$



## Debittering of peels.

Naringenin and neohesperidin are phytochemicals present in citrus peels which are responsible for the bitterness of peels. Hence the peels were debittered to make the powder palatable. Citrus peels were blanched to reduce the microbial load. After blanching they were de bittered using 4% NaCl solution. Peels were soaked overnight in 4% NaCl solution (Younis a et. al 2019)

## Drying of peels.

The de-bittered peels were sun dried for 3-4 days followed by tray drying for 1 hour.

## Peel powder formation

Dried peels were then grinded in a mixer. Coarse powder were obtained which was sieved and then grinded again to obtain fine powder.

## Micro structure analysis of Sweet lime peels and orange peels.

Scanning Electron Microscopy of Samples:

Scanning electron microscopy (SEM) is a very useful instrument to visualize morphological structure of the food. Sweet lime peel and orange peel were analysed by using high resolution SEM. Both samples were first made into a powder. After drying, protect the sample from relative humidity. And keep the sample Eppendorf microcentrifuge tubes, then 2-4 mm of dried sample were taken and coated by using the sputter coater of JOEL, both of the samples were examined at 10KV. Image were taken in representative parts of the tested sample and observed at a high magnification. (Parveen et. al 2021)

## Solubility index and swelling power

One g of sample was poured into a test tube and its weight was taken as  $W_1$ . 50 ml distilled water was added and mixed to make a slurry. It was heated in a water bath (85°C/30 min) and then cooled (28°C). It was centrifuged at 2200rpm for 15 min to separate supernatant. In a pre weighed petri dish ( $W_3$ ) the

@ECRTD-UK: https://www.eajournals.org/

Publication of the European Centre for Research Training and Development -UK

supernatant was poured and dried in oven at 100°C for 4 hours and weighed again ( $W_4$ ). The weight of swollen sediment was also taken  $W_2$ . Following formula was used to calculate solubility index and swelling power (Younis a et al).

Solublity index (%) =  $\frac{W_4 - W_3}{Weight of Sample} \times 100$ 

Swelling Power (%) =  $\frac{W2 - W1}{Weight of Sample} \times 100$ 

## Sensory evaluation and organolepthtic properties

Sensory evaluation is a scientific method of evaluation of a particular food product by a trained or semi trained panel member by using five senses i.e eyes, ear, nose, touch and tongue. The food product is evaluated on the following criteria – appearance, touch, odour, texture, taste, etc [8]. The two peel powders were analysed on following sensory quality attributes: Appearance, Flavour, Aroma, Texture, Acceptability etc on 9 point Headonic Sclae. For this purpose both powders were served to 5 Expert Pannel members for rating on a 9 pointer hedonic scale ranging from 9 (Like extremely) to 1 (Dislike extremely).(Wichchukit et al 2015)

### **RESULT & DISCUSSION**

## **SEM- EDX analysis**

Along with SEM, EDX is used which is a microanalytical technique used to determine local elements in a sample. SEM-EDX analysis was used to determine mineral distribution in peel powders. The aim of EDX in present study was to identify minerals in the prepared samples and to compare the mineral composition of OPP and SLPP. The result showed that both samles contain six elements i.e O, Na, Cl, Ca, Pt.( Samyor et.al 2018) The percentage observed is as follows;

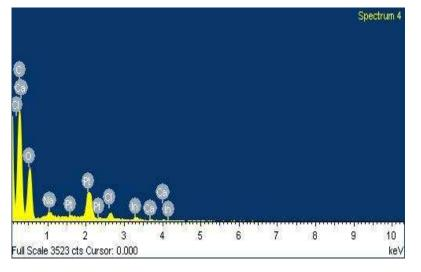
Fig 1 indicates that in OPP the element present in highest percentage is Carbon i.e. 53.48% and Calcium is present in least amount i.e. 0.14%. And Fig 2 indicates that in SLPP the element present in highest percentage is Oxygen i.e. 61.29% and the element present in least amount is Calcium i.e. 0.78%. Table no 1&2 depicts the percentage of all the elements present in both samples and it is clear that Ca was present in least amount in both samples.

European Journal of Food Science and Technology

Vol.10, No.3, pp.24-38, 2022

Print ISSN: ISSN 2056-5798(Print)

Online ISSN: ISSN 2056-5801(online)



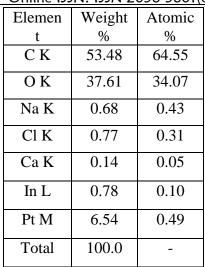
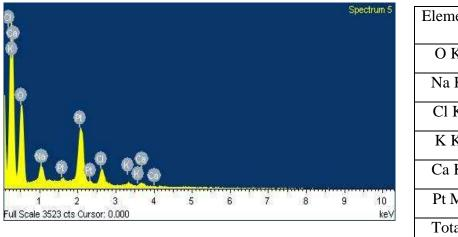


Fig 1: EDX results of Orange Peel Powder (OPP)

Table no 1: Element % as per ED




Element Weight Atomic % % O K 61.29 87.74 Na K 5.44 5.42 Cl K 4.17 2.69 ΚK 0.81 0.47 Ca K 0.78 0.44 Pt M 27.52 3.23 100.0 Total -

Fig 2: EDX results of Sweet Lime Peel Powder (SLPP) Table no 1: Element % as per EDX


## **Morphological Analysis**

Morphology of orange peel powder and Sweet lime peel powder was studied using SEM. Fig A,B,C,D,E, F shows morphological behaviour of Orange peel and Sweet Lime peel at different magnifications.

European Journal of Food Science and Technology Vol.10, No.3, pp.24-38, 2022 Print ISSN: ISSN 2056-5798(Print) Online ISSN: ISSN 2056-5801(online)



A




С

D

B

European Journal of Food Science and Technology Vol.10, No.3, pp.24-38, 2022 Print ISSN: ISSN 2056-5798(Print) Online ISSN: ISSN 2056-5801(online)



E

Fig: Shows SEM images of peel powders (A) orange peel power at 800 magnification (B) OPP at 2000 magnification (C) OPP at 5000 magnification (D) Sweet Lime peel powder at 800 magnification (E) SLPP at 2000 magnification (F) SLPP at 5000 magnification.

F

The aim of SEM analysis was to obtain the exact morphology of both citrus peel samples and to compare them. Fig A shows the results of Orange peel powder at X800 magnification; it depicts the uneven geometry of particles which might be due to the amorphous nature of the sample. When observed on a X5000 magnification (C) it clearly shows a very smooth surface. On the other hand Sweet Lime Peel powder when analysed under SEM at X 800 magnification shows a larger particle size than OPP however there is no clear geometrical shape of the particles. When observed at X5000 magnification it shows a less smooth surface than the OPP.

## Solubility index and swelling power:

Swelling Power of any substance is considered to be an important hydration capacity of any substance and this is in direct relation with the cellulosic content of that substance (Younis a et al). From the results as shown in table , it is clear that Sweet Lime peel powder has a high swelling power than Orange peel powder. Solubility index is the measure of the amount of soluble compounds emitted during heating. Results show that Orange peel powder has a comparatively higher solubility index than Sweet lime peel powder.

Orange Peel Powder	Sweet lime peel powder
1.2	0.95
8.08	9.75
	1.2

Table no 3: Results of Solubility Index and Swelling Power

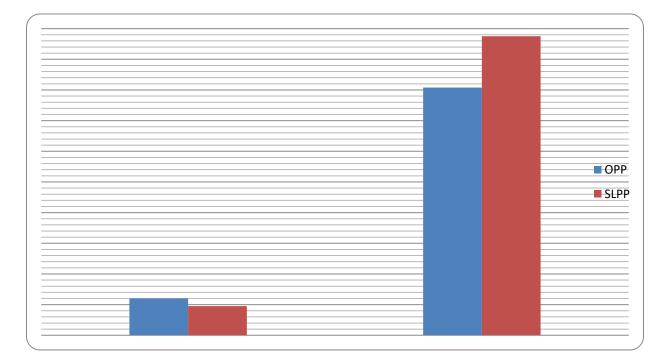


Fig 3: Graphical representation of SI and SP of OPP and SLPP

## Sensory analysis

Both peel powders were evaluated and compared on 9 pointer hedonic scale on following parameters:

- Appearance
- Flavour
- Aroma
- Texture
- Overall Acceptability

#### Appearance

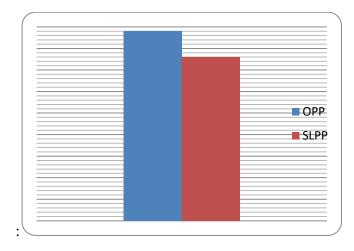


Fig 4: Graphical representation of Appearance of OP & SLPP

Panel Members	Score	
	OPP	SLPP
Panel Member 1	9	8
Panel Member 2	9	8
Panel Member 3	8	7
Panel Member 4	9	8
Panel Member 5	9	7
Mean Score	8.8	7.6

Table no 4: Appearance Scores and SLPP

The average score of appearance of Citrus peel powder i.e. Orange and sweet lime peel powder was 8.8 and 7.6 respectively. The higher score of Orange peels powder must be due to the bright orange colour while the Sweet lime peel powder was of cream colour

#### Flavour

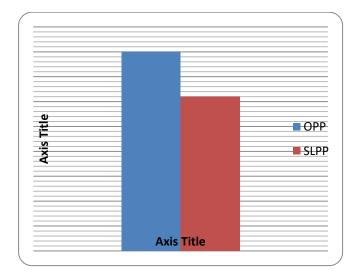


Fig 5: Graphical representation of Flavour of OP and SLPP

Panel Members	Score	
	OPP	SLPP
Panel Member 1	9	7
Panel Member 2	7	6
Panel Member 3	8	5
Panel Member 4	9	6
Panel Member 5	7	7
Mean Score	8	6.2

Table no 5: Flavour Scores

The average score of flavour/ taste is 8 for OP and 6.2 for SLP. Sweet lime peel powder was a little bitter despite the de-bittering process but the orange peel powder was not bitter. Hence it received a higher score by the panel members.

#### Aroma

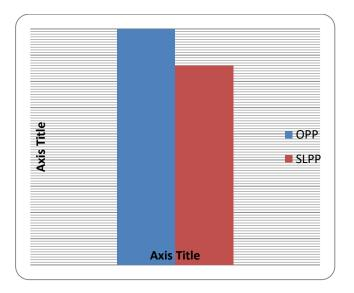


Fig 6: Graphical representation of Aroma of OP and SLPP

Panel Members	Score	
	OP	SLP
	Р	Р
Panel Member 1	9	7
Panel Member 2	9	8
Panel Member 3	9	8
Panel Member 4	9	8
Panel Menber 5	9	7
Mean Score	9	7.6

### Table no 6: Aroma Scores

Average score of OPP was 9 because of its very strong and pleasant citrus smell, however SLP received an average score of 7.6 as its aroma was weak but pleasant.

### Texture:

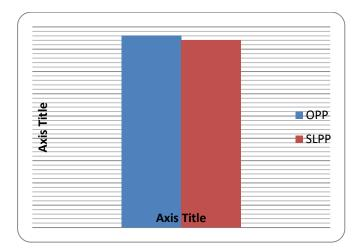


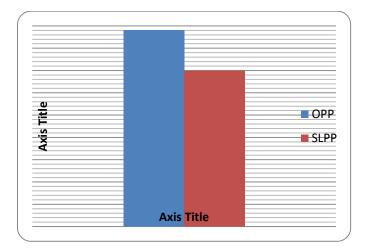
Fig74: Graphical representation of Texture of OP &SLPP

Panel Members	Score	
	OPP	SLPP
Panel Member 1	9	8
Panel Member 2	9	9
Panel Member 3	8	8
Panel Member 4	8	8
Panel Menber 5	9	9
Mean Score	8.6	8.4

Table no 7: Texture Scores

Both powders received almost equal rating average rating for their texture i.e. OPP 8.6 and SLP 8.4. The slightly low rating of SLP must be due to its coarse texture while OPP has a texture of very fine powder

## **Overall Acceptability**



*Fig 8: Graphical representation of overall acceptability of OP and SLPP* 

Panel Members	Score	
	OPP	SLPP
Panel Member 1	9	7
Panel Member 2	9	8
Panel Member 3	8	7
Panel Member 4	9	6
Panel Member 5	9	7
Mean Score	8.8	7

## Table no 8: Overall Acceptability Scores

The average acceptability of OPP and SLP are 8.8 and 7 respectively. This is due to the strong aroma and bright colour of OPP. Despite de-bittering SLP was found to taste bitter hence this makes it less acceptable to the panel members. However the OPP was not bitter.

### CONCLUSION

Citrus peel is one of the major by-products of the juice industry. Many researchers have proven that it has health benefiting effects due its high content of dietary fibre, phyto-chemicals, and antioxidants. The bitterness of these peels has a limiting effect on its incorporation in value added food products. However, the process of de-bittering can be done to lower that bitterness to some extent. This study concludes following properties of the developed peels powders for their utilization in development of Functional Foods:

- 1. **Sensory Characteristics:** From the results obtained after conducting this study we conclude that OPP has better sensory attributes than SLPP. Hence we can say that OPP has better chances of being used as an ingredient in development of Functional Foods.
- 2. Functional Properties:

**a) Solubility Index:** The solubility index of both powders was poor but OPP was more soluble in water than SLPP. The SI of OPP and SLPP is 1.2% and 0.98% respectively. This characteristic gives us a clear idea that we cannot use these peels powders to prepare any clear juice or drink. However, they can be incorporated in a pulpy fruit juice.

**b)** Swelling Power: The swelling power is related to the amount of soluble dietary fibre (especially pectin), particle size and surface area (Huang et. al 2021). From the results obtained the SP of OPP and SLPP was 8.08 % and 9.75 % respectively. Since the SP of SLPP is more than OPP we can conclude that SLPP has a higher amount of soluble dietary fibre than OPP.

3. **Morphological Properties:** Morphology of both the powders were smooth however it is evident from the results of SEM that SLPP has a comparatively rough surface than OPP. This is a significant factor in determining the rheological properties of the developed powder.

Hence the present study gives us a clear idea about several properties of the peel powders thereby dictating the possibilities as well as limitations of using them in developing a functional food.

#### Acknowledgement

I would like to express my deep gratitude to Professor Sunita Mishra Dean and Head of School of Home Science for guiding me at every step of my research project. I am immensely grateful to Babasaheb Bhimrao Ambedkar University for providing me good infrastructure and instruments to carry out my experiments. I would also like thank to USIC Laboratory for successful morphological analysis of my samples.

#### **Future Research:**

There is a requirement of extensive research on the De-bittering process of citrus peels such that the phytochemicals are not lost. Furthermore, processing methods with "zero-heat treatment" can be developed for powder formation of these peels, such that the nutritional value is retained in the product which can be incorporated in development of various functional foods.

### **References:**

- 1. Younis, K., Ahmad, S., Osama, K., & Malik, M. A. Optimization of de-bittering process of mosambi (Citrus limetta) peel: Artificial neural network, Gaussian process regression and support vector machine modeling approach. **42**,6, (2019) 1-12, Journal of Food Process Engineering.
- Younis, K., Islam, R. U., Jahan, K., Yousuf, B., & Ray, A. Effect of addition of mosambi (Citrus limetta) peel powder on textural and sensory properties of papaya jam, 1(1), (2015), Cogent Food & Agriculture.
- 3. Nair, A., Kurup Sr, R., Nair, A. S., & Baby, S. Citrus peels prevent cancer
- 50, (2018) 231-237 Phytomedicine
- 4. Liu, N., Li, X., Zhao, P., Zhang, X., Qiao, O., Huang, L., & Gao, W. A review of chemical constituents and health-promoting effects of citrus peels, **365**, (2021), Food Chemistry.
- 5.
- 6. Samyor, D., Deka, S. C., & Das, A. B. Effect of extrusion conditions on the physicochemical and phytochemical properties of red rice and passion fruit powder based extrudates. , 55(12) (2018), 5003-5013, Journal of food science and technology.
- Kamsonlian, S., Suresh, S., Majumder, C. B., & Chand, S. Characterization of banana and orange peels: biosorption mechanism. 2(4) (2011), 1-7, International Journal of Science Technology & Management.
- 8. Patel, M., & Mishra, S. Organoleptic Properties And Shelf Life Of Preserved Mackerel By Different Antimicrobial Coating. **7**, (2017). 19–26. International Journal Of Food Science
- 9. Burgain, J., Petit, J., Scher, J., Rasch, R., Bhandari, B., & Gaiani, C. Surface chemistry and microscopy of food powders. , **92**(4), (2017), 409-429, Progress in Surface Science.
- 10. Yaradoddi, J. S., Banapurmath, N. R., Ganachari, S. V., Soudagar, M. E. M., Sajjan, A. M., Kamat, S., ... & Ali, M. A. Bio-based material from fruit waste of orange peel for industrial applications, **17**, (2022). 3186-3197, Journal of Materials Research and Technology.
- 11. Wichchukit, S., & O'Mahony, M. The 9-point hedonic scale and hedonic ranking in food science: some reappraisals and alternatives., **95**(11), (2015), 2167-2178, Journal of the Science of Food and Agriculture
- 12. Parveen, Z., & Mishra, S. Morphological and Proximate Analysis of Orange (Citrus scinesis) Peel and Tomato (Solanum lycopersicum), **13**(5), (2021), 98-105, European Journal of Nutrition & Food Safety
- 13. Huang, J. Y., Liao, J. S., Qi, J. R., Jiang, W. X., & Yang, X. Q. Structural and physicochemical properties of pectin-rich dietary fiber prepared from citrus peel. (2021), **110**, Food Hydrocolloids.